

TCCAGE2MHR096-C | DATASHEET

High resolution multi mirror system for 1"sensors, C-mount











SPECIFICATIONS

Optical specifications

Magnification		0.136
Sensor size ¹	(mm x mm)	14.2 x 7.5
FOV (diameter x height) ²	(mm x mm)	16.0 x 55.1
Min sensor size		1"
wf/N^3		16
Depth of field ⁴		44.8

Mechanical specifications

Mount		С
Phase adjustment ⁷		Yes
Length	(mm)	347.0
Width	(mm)	179.0
Height	(mm)	452.5
Mass	(g)	6933

Environment

Operating temperature	(°C)	0-40
Storage temperature	(°C)	0-50
Operating relative humidity	(%)	20 - 85, non-condensing
Installation		Indoor use only

Eye safety

Risk group (CEI EN 62471:2010)	Exempt
1131 group (CEI EI GE 17 1120 10)	Excilipe

KEY ADVANTAGES

90° lateral imaging

the 4 orthonormal views allow visualization of object features that are hidden when looked at from the top

Long and thin object inspection

the characteristic aspect ratio of the four image segments perfectly fits long and thin objects

Built-in illumination

the device also incorporates two different light sources, for back and direct illumination

Suitable for measurement

the telecentric optics makes this module perfect for any multiplemeasurement application.

TCCAGE is an integrated optomechanical system designed to fully inspect and measure parts from the side without any need of rotation. Four orthonormal views of an object are provided by a bitelecentric lens through an array of mirrors.

- Recommended sensor. Different sensor sizes may cause incomplete images
- ² Maximum sample diameter in each of the four views and maximum sample height with the recommended sensor.
- ³ Working f/N: the real f/N of a lens in operating conditions. Lenses with reduced aperture can be supplied on request.
- ⁴ At the limits of the depth of field, the image can still be used for measurements. For a very sharp image, however, only half of the depth of field should be considered. Pixel size used for calculation is 3.45 um
- ⁵ Tolerance \pm 2 %.
- ⁶ Drop to 50% intensity @ 25°C.
- 7 Indicates the availability of an integrated camera phase adjustment feature

COMPATIBLE PRODUCTS

Full list of compatible products available here.

ОРТ	ICS	LIGHTING	CAMERAS	SOFTWARE	ACCESSORIES
			OA		The summer state of the state o

A wide selection of innovative machine vision components.



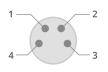
Electrical specifications of coaxial light

Light color, peak wavelength		white, 6300K
Supply voltage ⁵	(V)	24
Max continuous current	(A)	620
Typical pulse voltage	(V)	36
Max pulse current	(A)	6.2
Peak power consumption	(W)	14.9
Max duty cycle	(%)	10
Max pulse duration	(ms)	10
Estimated MTBF ⁶	(hours)	20000
Cable length	(mm)	-
Connector		M8
Included cables		CB244P1501

Electrical specifications of ring light

Light color, peak wavelength		white, 6300K
Supply voltage ⁵	(V)	24
Max continuous current	(W)	90
Typical pulse voltage	(V)	36
Max pulse current	(A)	0.27
Peak power consumption	(W)	2.2
Max duty cycle	(%)	10
Max pulse duration	(ms)	10
Estimated MTBF ⁶	(hours)	20000
Cable length	(mm)	1
Connector		Flying leads
Included cables		-

COAXIAL LIGHTING PINOUT



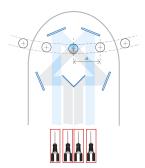
Pin	Function	Cable color
1	-	Yellow/Green
2	Ground	Black
3	=	Blue
4	+24 V	Brown

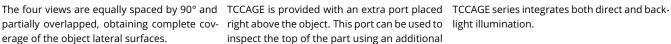
RINGLIGHT PINOUT

Function	Cable color
LED +	Red
LED -	White

Device side

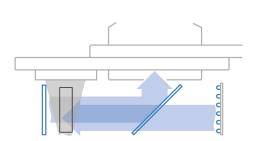
WORKING PRINCIPLE AND ADDITIONAL INFO



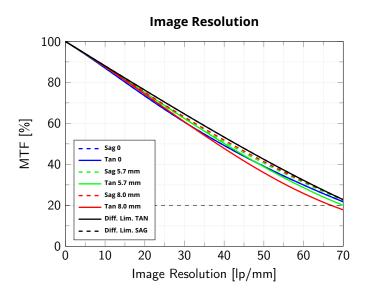


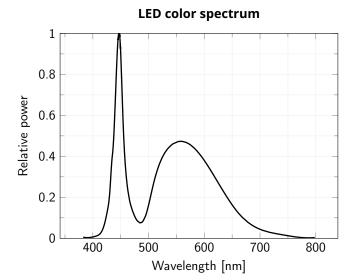


inspect the top of the part using an additional lens and camera system.









Modulation Transfer Function (MTF) vs. Image Resolution, wavelength range 486 nm - 656 nm from the centre to to the corner of images sensor $\,$